# SPC – PSD


# High Linearity Position Sensing Detector with Signal Processing Circuit

## Part number: S2 – 0245 Description: 2L4\_SU66\_SPC02

The SiTek 2L4\_SU66\_SPC02 is a 2L4 PSD with an attached signal processing circuit. The PSD currents are output as bipolar voltages representing the position and intensity of the centroid of a light spot on the PSD. The intensity signal can be used for external normalisation of the position (difference) signal in regard to light intensity dependence.

Inputs are available for external adjustment of offset voltages.

In order to obtain maximum precision, high reliability and small size the SPC02 is built using thick film technology and laser trimmed resistors on a 20,5 x 20,5 mm<sup>2</sup> ceramic substrate. The SPC02 is delivered with DIL pins.





100

٥C

#### **Electrical specification**

Parameter	Symbol	Min.	Тур.	Max.	Unit
Active area	·		4 x 4		$mm^2$
Position non-linearity			0,3	0,8	% (±)
Reverse bias	$V_r$		15		V
Dark current of PSD @ V <sub>r</sub>	I <sub>d</sub>		50	200	nA
Responsivity	r		63		V/mW
Transimpedance	R <sub>f</sub>	0,999*10 <sup>5</sup>	$1,000*10^{5}$	$1,001*10^{5}$	V/A
Amplification in sum and difference stages	A,	0,999	1	1,001	
Output voltage	V <sub>out</sub>			± 12	V
Output noise	V <sub>noise</sub>		3		mVp-p
Bandwidth	$f_{_{3dB}}$		400		kHz
Slew rate	SR	8	13		V/µs
Supply current			12	23	mA
Absolute maximum ratings					
Parameter	Symbol			Value	Unit
Power supply voltage	V <sub>s</sub>			± 18	V
Output short-circuit time				Continuous	
Operating temperature	T <sub>oper</sub>			70	٥C

T

#### **Test conditions:**

Package:

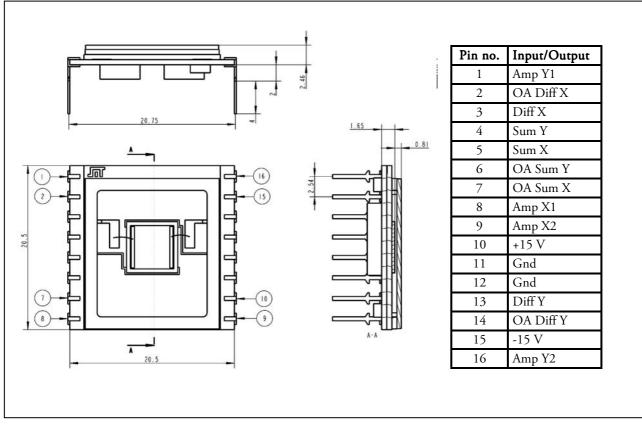
Storage temperature

Room temperature 23 °C, Power supply voltage  $\pm$  15 V, Light source wavelength 940 nm. Position non-linearity are valid within 80 % of the detector length. 16 pin ceramic substrate, 20,5 x 20,5 mm<sup>2</sup>, with protective window.

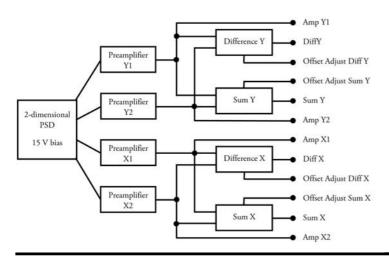
For further information about PSD specific parameters see specification for S2-0024 2L4\_CP5.







#### **Block schematics**



#### **Application Information**

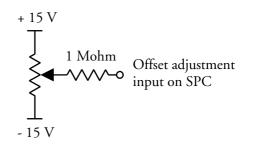
Inputs 2, 6, 7 and 14 are used for external offset compensating voltages. Such a voltage can, as shown in the figure, be derived from a voltage divider and connected to the SPC input through a suitable series resistor.

#### Features

- Analogue outputs of all sum and differential signals
- Laser trimmed resistors
- Inputs for external adjustment of offset voltages
- Good thermal tracking
- Small size

### Applications

• Analogue PSD front-end in displacement measuring systems for OEM as well as evaluation purposes.



Information in this data sheet is believed to be reliable. However, no responsibility is assumed for possible inaccuracies or omissions. Specifications are subjected to changes without notice.

SiTek Electro Optics AB, Ögärdesvägen 13A, S-433 30 Partille, Sweden Phone:+46 31 340 03 30, Fax: +46 31 340 03 40, Email: <u>info@sitek.se</u> Website: <u>www.sitek.se</u>

